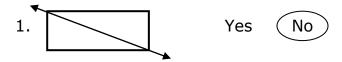


## Recognizing Symmetry Independent Practice Answer Key

## In questions 1-5, circle YES or NO to answer:

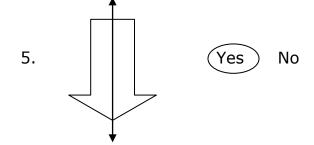
Is the line shown a line of symmetry?





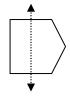


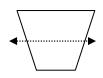


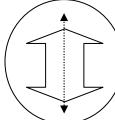


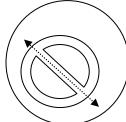
In questions 6-8, Circle the object or objects in the set that have a line of symmetry drawn correctly.

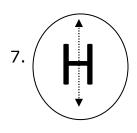
6.

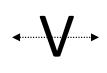




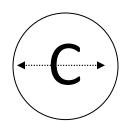


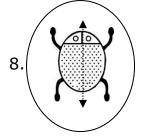




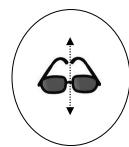








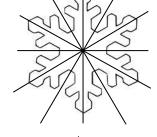







In questions 9 – 12, draw <u>all</u> the lines of symmetry for each figure.

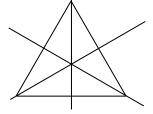
9.



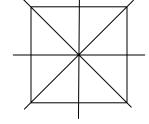




11.



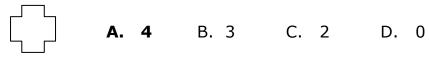
12.



Name	Date

In questions 13 - 15, identify how many lines of symmetry each figure has.





14.



A. 4 B. 3 **C. 2** D. 0



A. 4 B. 3 C. 2 **D. 0** 

